ARUBA SERIES ODK COMPONENTS

PRODUCT

30" Double Access Vented Door

Item No. ARU-VDD30

DESCRIPTION

30" Aruba Series Vented Double Door, works best w/appliance between 28" to 33" Width & Singular Vent Location

PRODUCT DIMENSIONS

Product Size: 30" WIDTH x 20-1/2"HEIGHT x 1-3/4" DEPTH Cut-Out Size: 28-1/8" WIDTH x 19" HEIGHT x 2-1/4" DEPTH

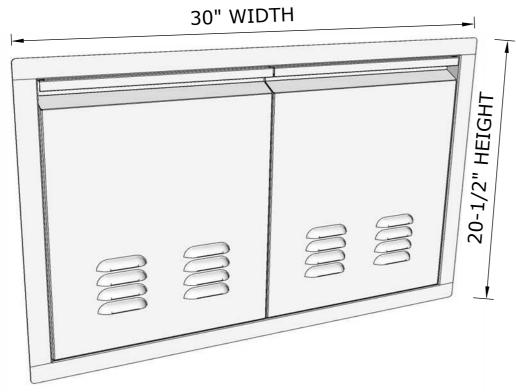
SPECIFICATIONS

304 Stainless Steel Construction Frame, Doors

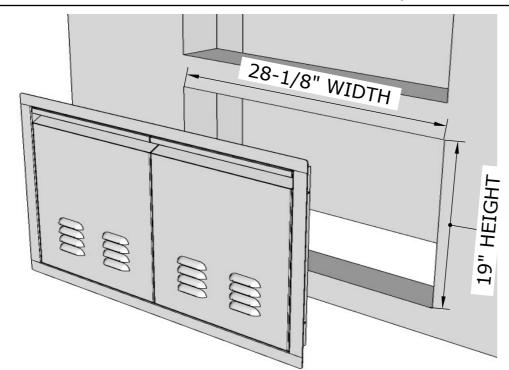
WARRANTY

3 YEARS STRUCTURE WARRANTY AGAINST MANUFACTURE DEFECTS

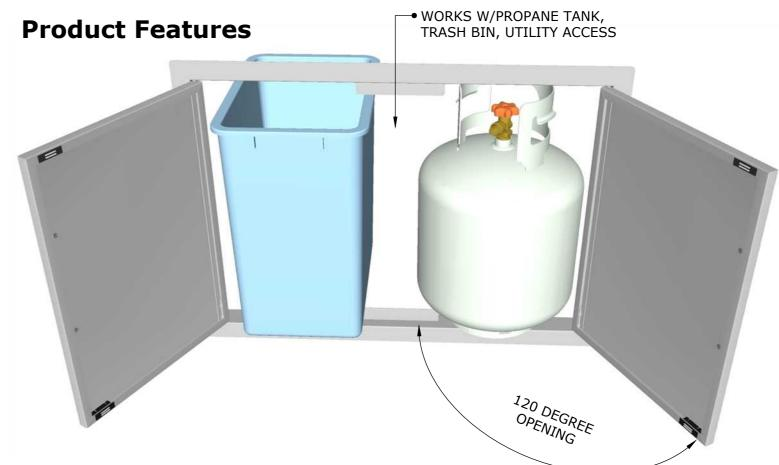
Product Dimensions



ISLAND WALL CUT-OUT SIZE: 28-1/8" WIDTH x 19" HEIGHT x 2-1/4" Depth



Product Cut-Out



OPEN SLOTS ALLOW FOR EASY INSTALLATION

HAVE COMPONENT ON SITE BEFORE MAKING ISLAND CUTS, CONFIRM ALL DIMENSIONS BEFORE CUTTING INTO ISLAND WALL

MOUNT TO INTERIOR
ISLAND CUT-OUT EDGE
USING SCREW
CONSISTENT WITH YOUR
INSTALLATION TYPE.
CONCRETE, MASONRY,
WOOD, METAL ALL USE
DIFFEREANT SCREW
TYPES (HARDWARE NOT
INCLUDED)

